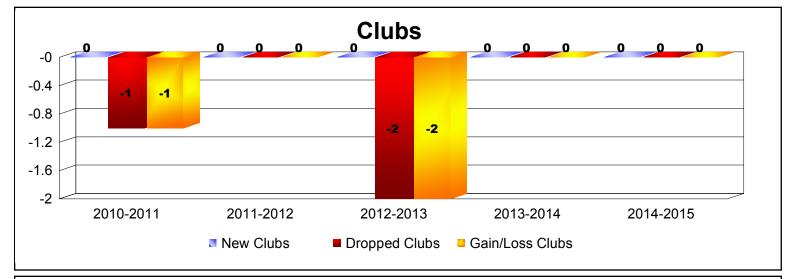
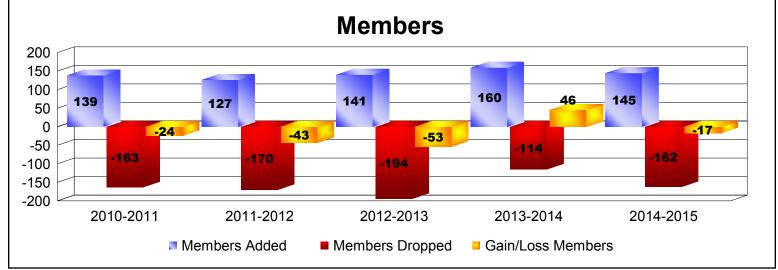
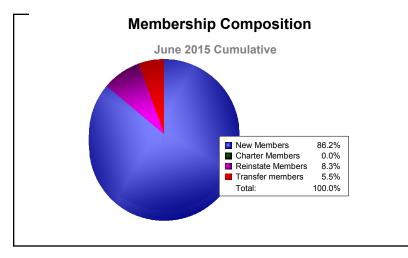
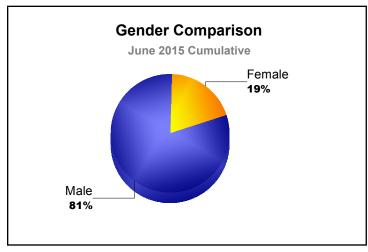
District 27 E2 As of June 2015 Cumulative

Year	New Clubs	Dropped Clubs	Gain/ Loss Clubs	New Members	Charter Members	Reinstate Members	Transfer Members	Total Member Added	Total Members Dropped	Gain/ Loss Members
2010-2011	0	-1	-1	122	0	10	7	139	-163	-24
2011-2012	0	0	0	112	0	6	9	127	-170	-43
2012-2013	0	-2	-2	129	0	5	7	141	-194	-53
2013-2014	0	0	0	149	0	1	10	160	-114	46
2014-2015	0	0	0	125	0	12	8	145	-162	-17
Average	0	-1	-1	127	0	7	8	142	-161	-18









MBR0065 Page 1 of 1 7/23/2015 9:07:59AM